Dependable Systems

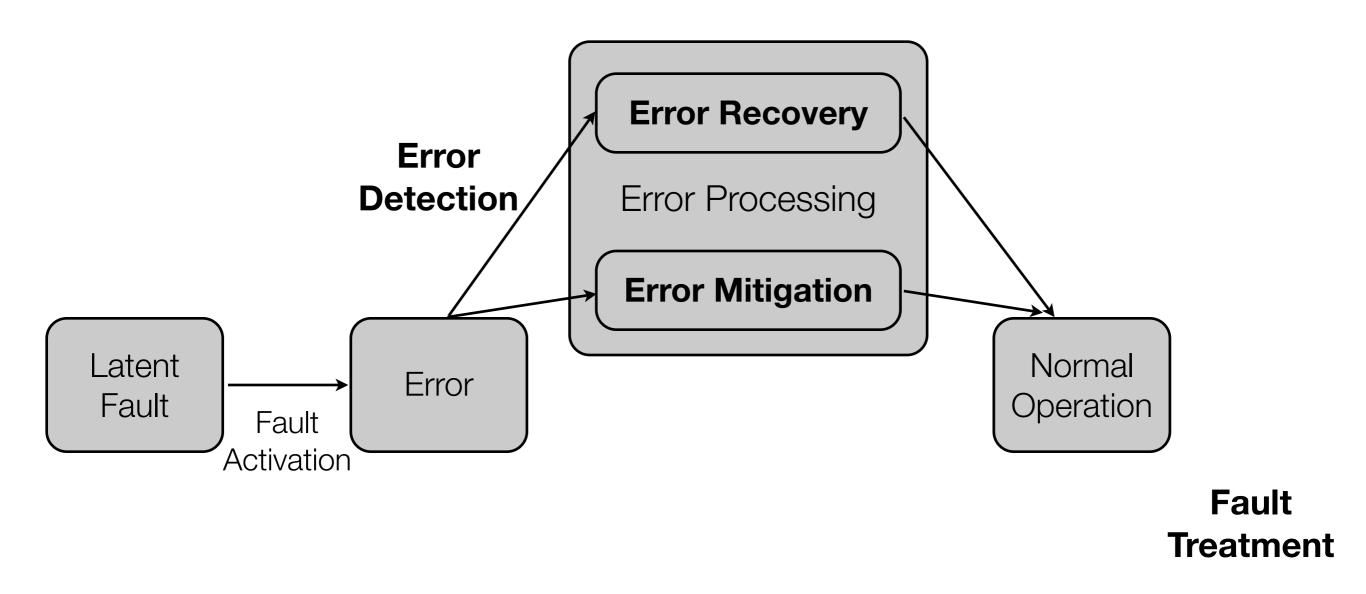
Fault Tolerance Patterns

Dr. Peter Tröger

Source:

Hanmer, Robert S.: Patterns for Fault Tolerant Software. Wiley, 2007.

Phases of Fault Tolerance (Hanmer)



Design Pattern

- Definition from software engineering:
 "A general reusable solution to a commonly occurring problem"
 - No finished / directly applicable solution, but a template
 - On the level of components and interactions
- Popular approach in computer science (Gang of Four, Portland Pattern Repository)
- Fault tolerance patterns
 - · ... might be suited for stateless / stateful / both kinds of system
 - ... are based on observers and monitors (humans / computers)
 - ... work orthogonal to primary function
- Note: ,Hamner'-Book is about software fault tolerance, but the patterns are generic (enough)

Fault Tolerance Patterns

Architectural patterns

- Considerations that cut across all parts of the system
- Need to be applied in early design phase

Detection patterns

- Detect the presence of root faults, error states, and failures
- Errors vs. failures -> a-priori knowledge vs. comparison of redundant elements

Error Recovery Patterns

- Methods to continue execution in a new error-free state
- Undoing the error effects + creating the new state

Fault Tolerance Patterns

Error Mitigation Patterns

- Do not change application or system state,
 but mask the error and compensate for the effects
- Typical strategies for timing or performance faults

Fault Treatment Patterns

- Prevent the error from reoccuring by repairing the fault
- System verification
- Diagnosis of fault location and nature
- Correction of the system and / or the procedures



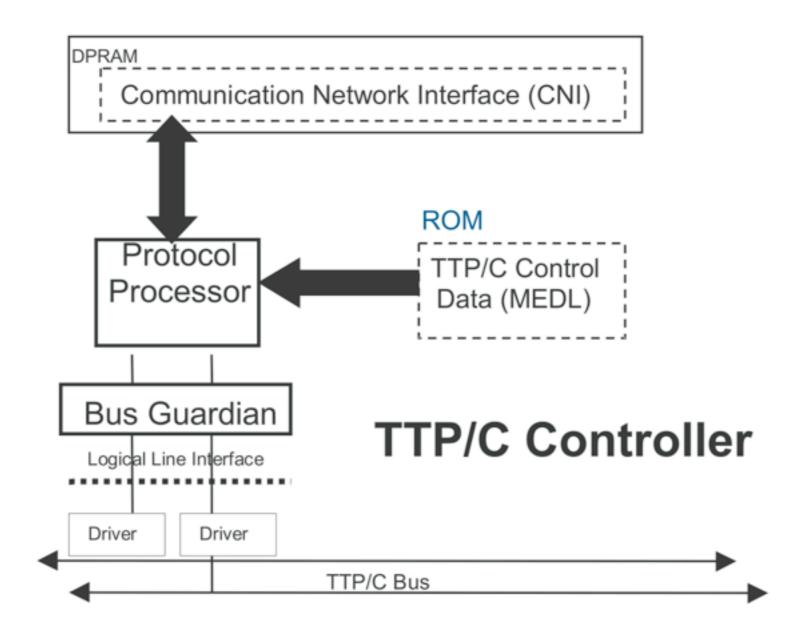
Architectural Patterns - Units of Mitigation

- Only parts of the system should potentially get into error state
- Design units of mitigation that contain errors and their error recovery mechanism
- Tradeoff:
 Component size vs. bookkeeping overhead vs. fault tolerance options
- Should contain independent atomic actions without communication focus
- Hints for granularity
 - Architectural style (n-tier)
 - Functional and resource (memory, CPU) boundaries
 - Choice of recovery action (e.g. restart)
- Should perform self checks and fail silently, act as barrier to an error state
- Units without any recovery / mitigation possibility are too small

Architectural Patterns - Error Containment Barrier

- Errors spread through several mechanisms messages, memory, follow-up actions
- Unit of mitigation boundary implemented by error containment barrier
 - Treated as separate system component
 - Barrier must encapsulate error state, should trigger recovery / mitigation
 - In best case, perform detection close to the fault (structural proximity / time)
- Hardware: Isolate faulty components by state bit
- Babbling idiot problem
 - Suspicious nodes should never be in control of the communication bus
 - Bus guardian as barrier implementation

Guardian Example: Temporal Firewall in the Time-Triggered Architecture (TTA)



(C) Kopetz et al., TU Wien

Architectural Patterns - Correcting Audits

- Data element corruption can occur on hardware level (external physical faults) and software level (data types, currencies, pointers, ...)
- Auditing data demands correctness criteria
 - Structural properties of the data structure (linked lists, pointer boundaries, ...)
 - Known correlations (multiple locations, known conversion factors, cross linkage)
 - Sanity checks (value boundaries, checksums)
 - Direct comparison (duplication, mostly of static data)
- Automatic correction is usually easy, but must consider item consistency
- Actions: Correction, logging, resume execution
- Errors from faulty data easily propagate, common audit infrastructure helps

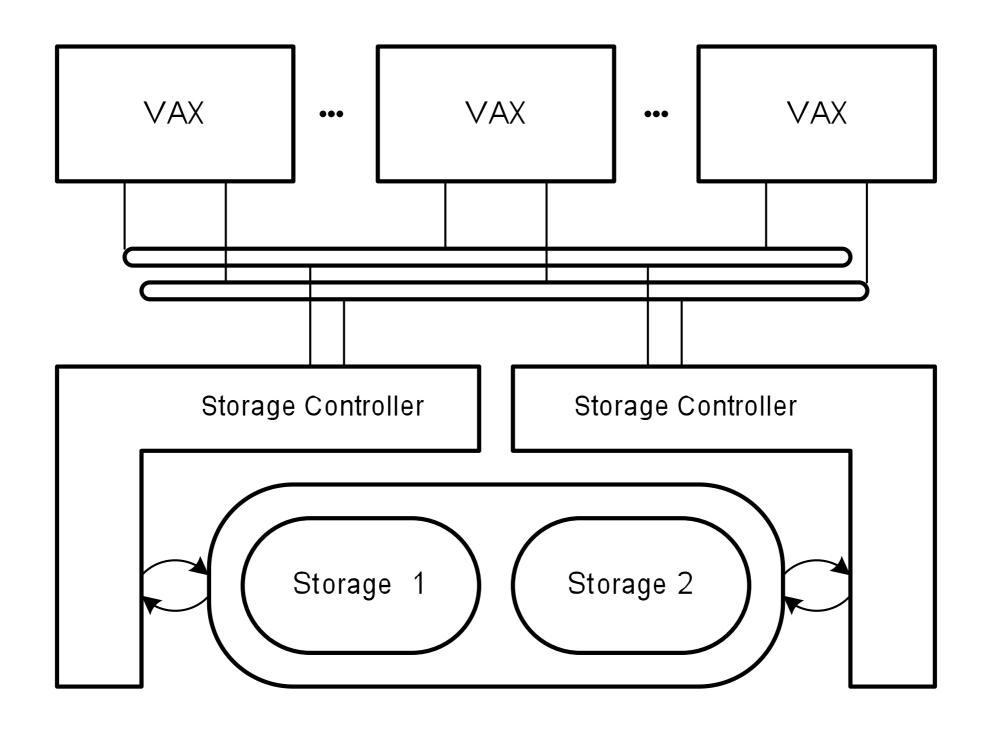
Architectural Patterns - Redundancy

- Improving availability by reducing MTTR is the easiest way
- Error recovery phase makes the effect undone, but must be short
- Idea: Resume execution before bad effects are undone, by using identical copy
 - Accomplish the same work on different hardware / software
 - Does not mean identical functionality, just perform the same work
 - Quick activation of redundant feature needed
- Redundancy types: **spatial, temporal, informational** (presentation, version)
 - Special issues with software redundancy regarding deterministic behavior
- Redundancy for performance improvement, availability then by excess capacity
- Example: Checkpointing vs. fail-over

Spatial Redundancy through Replication

- Replication: Process of ensuring consistency between redundant resources
 - Mostly applied for data replication
 - Active (synchronous) replication performs the same activity on every replica
 - First introduced by Leslie Lamport as state machine replication
 - Demands a deterministic processing of activities
 - Passive replication performs activity on one replica, and transmits the delta
 - Primary server vs. backup servers
 - Delayed response in failover case
 - Works also for non-deterministic processes
 - Example: Master-Slave vs. Master-Master replication setup

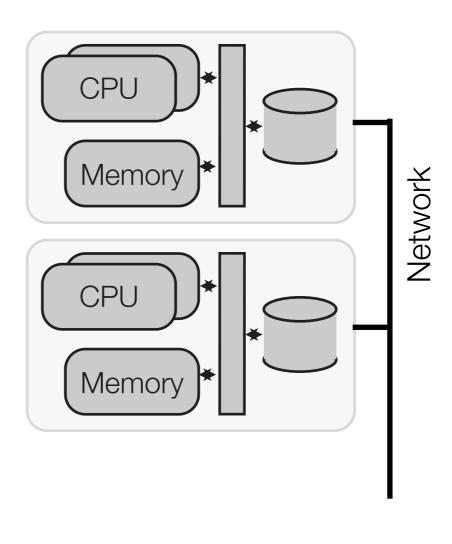
Example: VAX Spatial Hardware Redundancy



Example: Persistency in Redundant Systems

Shared Disk Memory Network Memory SAN

Shared Nothing



Example: Persistency in Redundant Systems

	Shared Disk / ,Multi-Homing'		
Advantages	 Good availability Good load-balancing 	 Very good availability Unlimited scalability Low cost due to standard components 	
Disadvantages	 Limited scalability Synchronization for concurrent update 	 Difficult for load balancing Difficult for performance optimization 	

Example: PostgreSQL 9 Redundancy Options

Shared-Disk setup

- Avoids synchronization overhead, but demands network storage resp. file system
- Mutual access exclusion from active / passive node must be ensured

Shared-Nothing setup

- Block-device replication Operating system can mirror file system modifications (e.g. GFS, DRBD)
- Point-In-Time Recovery (PITR) Passive nodes receive stream of write-ahead log (WAL) records, after each transaction commit
- Master-Slave / Multimaster Replication Batch updates on table granularity
- Statement-Based Replication Middleware SQL is sent to all nodes

Example: PostgreSQL 9 Redundancy Options

Feature	Shared Disk Failover	File System Replication	Hot/Warm Standby Using PITR	Trigger-Based Master-Slave Replication	Statement-Based Replication Middleware	Asynchronous Multimaster Replication	Synchronous Multimaster Replication
Most Common Implementation	NAS	DRBD	PITR	Slony	pgpool-II	Bucardo	
Communication Method	shared disk	disk blocks	WAL	table rows	SQL	table rows	table rows and row locks
No special hardware required		•	•	•	•	•	•
Allows multiple master servers					•	•	•
No master server overhead	•		•		•		
No waiting for multiple servers	•		•	•		•	
Master failure will never lose data	•	•			•		•
Slaves accept read-only queries			Hot only	•	•	•	•
Per-table granularity				•		•	•
No conflict resolution necessary	•	•	•	•			•

Architectural Patterns - Humans

- Minimize Human Interaction
 - Error state root causes: Hardware, Software, Procedural / Operational
 - Humans are bad in: Long series of steps, routine tasks, operation, response time
 - Reduce failure risk due to mistakes in error treatment
 - -> process errors automatically
 - Operational staff should be able to monitor, but not be required for the solution
- Maximize Human Participation
 - System should support experts in contributing to an error solution
 - Humans are good in drawing meaning from sequence of unrelated events
 - Examples: Reporting prioritization, context information (timestamp etc.)
 - Safe mode: Wait for human participation

Architectural Patterns - Maintenance Interface

- Making maintenance task visible to the outside world additional form of input
- Separated interfaces and handling needed
 - Shed load approach or any other overload defense will affect operator
 - Intermixed interfaces might bring security problems
- Not a hidden trap door, but well well-protected dedicated path into the system
- Prevent application workload from using it
- Also useful for alike functions, such as log information fetching

Architectural Patterns - Someone in Charge

- Anything can go wrong, even during error processing
- If something does not work, some entity must be able to restart processing action
- For any fault tolerance activity, there must be a clearly identifiable responsible
 - Example: Active / Passive standby
- Single component in charge means single failure point, also increases complexity
 - Examples: Initialization module, cluster management node
 - Multiple fault tolerance activities may be needed at the same time
- Component must monitor progress and might initiate alternative actions
- Dual masters problem (also with voting)

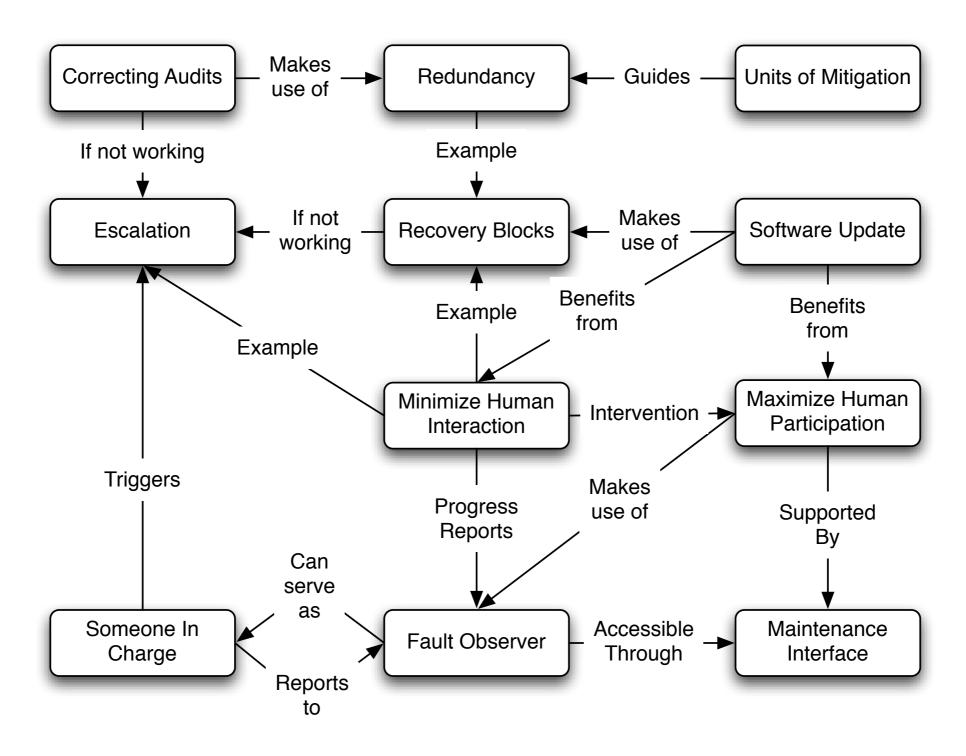
Architectural Patterns - Escalation

- Endless recovery attempts might be valid in some cases (transient faults)
- But error processing becomes stalled when:
 - Correcting audits remain unsuccessful
 - Rollback / roll-forward remain unsuccessful
 - Still human intervention should be minimized
- Escalation of the processing makes the errror less local and more drastic
 - Demands understanding of faults and failure modes
 - Some options: Resume partial operation, perform partial service degradation

Architectural Patterns - Fault Observer

- Faults and errors are detected and processed tell all the interested parties
 - Observer can publish to humans through the maintenance interface
- Can be performed by an external entity
- Good application of publish / subscribe design pattern
- Someone in charge needs the information to steer the recovery process
- Report reception usually leads to logging
 - Make data storage again fault tolerant
- Typically part of some IT management software (,cockpit')

Architectural Patterns - Examples for Pattern Relation





Detection Patterns - Fault Correlation

- Prerequisite: Early fault removal uncovered common error types
- Look at unique signature of an error to identify an according fault category
 - Enables the activation of a well-known matching error processing
 - Examples:
 - Many off-by-one errors found in testing, prepare system for this
 - On data errors, related data to be checked should be known beforehand
- Multiple errors can happen close in time useful to triangulate the fault location
- fault error error chain
 - In best case, take care of the initial fault that started the error chain

Detection Patterns -System Monitor / Heartbeat

System Monitor

- How can one part keep track that another part is functioning?
 - Monitor for system (or system parts) behavior
 - Might be part of fault observer or someone in charge, or separate element
- Location of the monitor is highly application-dependent

Heartbeat

- How does system monitor knows that a task is still working?
 - Send health reports at regular intervals (cost / benefit tradeoff)
 - Ping-alike messages, heartbeat function, push / pull approach

Detection Patterns - Acknowledgment / Watchdog

Acknowledgment

- Typical part of protocol definitions
- Alternative for heartbeat, does not demand additional messaging
- Piggybacking Add acknowledgment information to response data frame
 - Prominent approach in bidirectional networking protocols

Watchdog

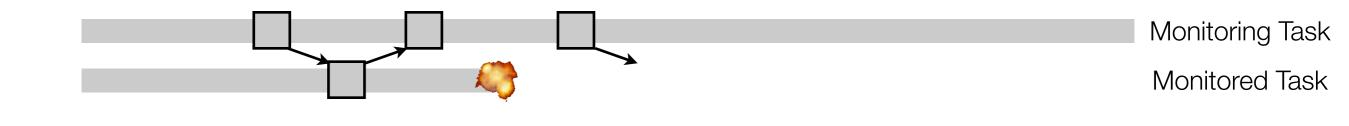
- Watch visible effects of the monitored task, without adding complexity to it
- Ensure that a task is alive, without messaging / processing overhead
- Strategies: Timers, peepholes, hardware test points

Detection Patterns - Realistic Threshold

- How much time should elapse before the system monitor takes action?
 - Message latency (e.g. heartbeat interval) vs.
 detection latency (e.g. number of missed heartbeat messages)
- Balance between short intervals (hypersensitive monitoring) and long intervals (possibility for silent failures)
 - Influenced by communication round trip time and severity of undetected errors
- Message latency is typically worst case communication time + processing time
- Maximum unavailability > message latency + detection latency + repair time
- System can automatically adjust thresholds based on experience
- Example: Voyager spacecraft sends one heartbeat to command computer every 2s, failure when one is skipped
 - Overload condition detected during tests with 1s heartbeat

Detection Patterns -Realistic Threshold - Example

- Message roundtrip time: 50ms 100ms
- Heartbeat message: Preparation on monitor task 20ms, Processing and reply on monitored task - 15ms, processing of reply - 15ms
- Detection latency: One message
- Scenarios
 - Messaging latency = 50ms : All true failures reported, but many false errors
 - Messaging latency = 100ms: All true failures reported, but long reporting delay



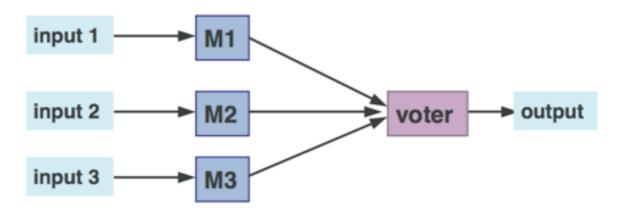
Dependable Systems Course PT 2013

Detection Patterns - Voting

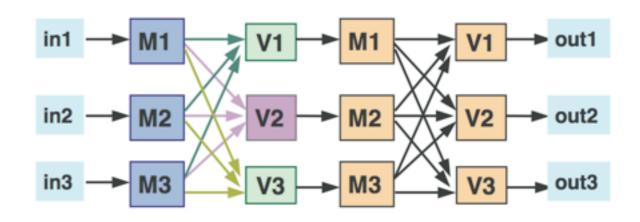
- Redundancy in space provides multiple answers devise a voting strategy
 - Exact voting: Decision leads to correct result or uncertainty state notification
 - Inexact voting: Comparison might lead to multiple correct results
 - Non-adaptive voting: Use allowable result discrepancy, put boundary on discrepancy minimum or maximum
 - · Adaptive voting: Rank results based on past experience
 - Predict what the correct value should be and take the closest result
 - Example: Weighted sum of the different results R=W₁*R₁ + W₂*R₂ + W₃*R₃ with W₁+W₂+W₃=1
- Different optimizations for large answers (e.g. compare only checksum)
- Communication latency shall not influence voter operation

Detection Patterns - Voting

- Selection in case of multiple events:
 - Majority vote (uneven node number)
 - Generalized median voting select result that is the median, by iteratively removing extremes
 - Formalized plurality voting divide results in partitions, choose random member from the largest partition
 - Weighted average technique
- Components that disagree
 (to some extend) with the vote are marked as erroneous



Triple Modular Redundancy (TMR)



Cascaded TMR

Detection Patterns -Maintenance and Exercises

Routine Maintenance

- Through operator on the *maintenance interface*, or built in
- Typical strategy in operating systems for idle processors
- · Relies on concept of checkable resources connections, memory allocations, ...

Routine Exercises

- Make sure that redundant spare components truly work in the failover case
- Identify latent faults by checks during light workload typical in hardware
- Reproducible error is still better than the failure case on high workload

Detection Patterns -Routine Audits / Checksums

Routine Audits (,scrubbing')

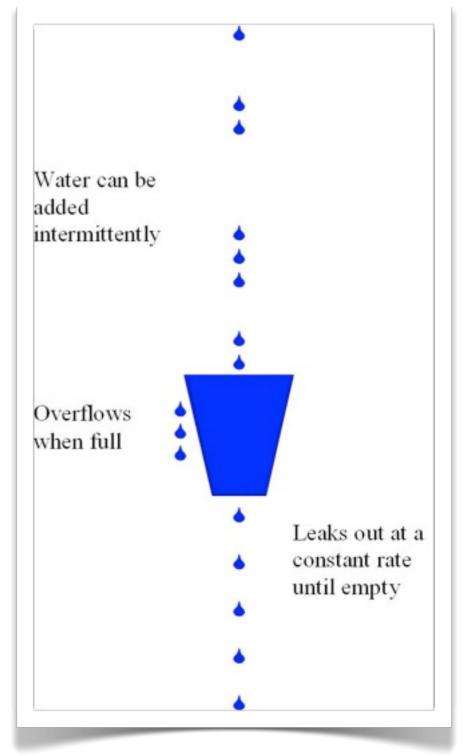
- Find data errors in a controlled way, usually by low priority maintenance task
- Logging is important for causal analysis high possibility of related data errors
- Identifies latent faults

Checksums

- Detect incorrect data by storing aggregate information along with the value
- Example: Space shuttle counts number of integers in a data structure
- Many options parity bits, hashing
- Checksums are only for detection, recovery through error correcting codes

Detection Patterns -Leaky Bucket Counter

- Distinguish between transient and intermittent repeating faults
- Assign a leaky bucket counter to each unit of mitigation
 - Increment for each event / fault
 - Decrement periodically until initial value -> fault events are periodically leaked
 - Exceeding the pre-defined upper limit of the bucket identifies a permanent fault
- Examples
 - Faulty messages filling a buffer
 - Correctable memory errors





Error Recovery Patterns - Quarantine / Concentrated Recovery

Quarantine

- Activate the prevention of error spreading and work contribution
 - Relies on units of mitigation in the architecture
 - Activate barrier around the component
 - Example: State indicator from voting unit

Concentrated Recovery

- Minimize unavailability by focusing all resources on recovery activity
- Inform fault observer about recovery activity, stay inside unit of mitigation
- Establish quarantine around recovery activity
- Well established in systems with high survivability demands (e.g. telco industry)

Error Recovery Patterns - Rollback / Roll-Forward

How to resume processing after error recovery / error handler execution

Rollback

- Timing of the checkpoint / last requests decides about the rollback point
- Consider side effects of repeated work
- Errors might re-occur, so *limit retries*

Roll-Forward

- Resynchronization of systems tasks might be faster
- Especially useful for event-driven stateless services
- Demands proper damage mitigation and containment

Error Recovery Patterns - Restart / Limit Retries

Restart

- Way to resume execution when recovery / escalation is not possible
- cold / warm restart skip some of the initial checks, hardware vs. software restart
- Supported by checkpoints

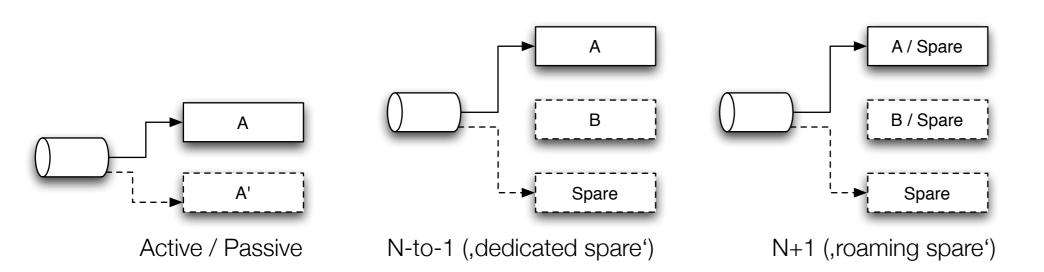
Limit Retries

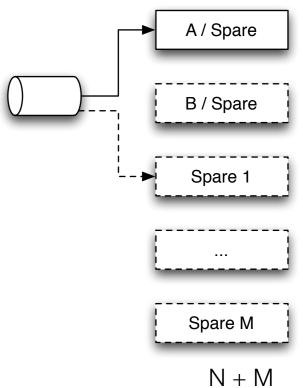
- Scenario: Faults are deterministic (latent fault -> same stimuli -> activation)
 - Rollback might not solve the problem when the error activation reason remains
 - Example: ,Killer messages' marked as being unprocessed, faulty checkpoints
- Problem: Propagation of error within itself, must be stopped by limiting retries
- Solution: Safeguarding and roll-forward

Error Recovery Patterns - Failover

- Restoring of error-free operation in active element did not succeed
- Switch to redundant resource, based on replication
- Important factors are failover time and common data access
- Active / Active
 - Active / Active

- Establish someone in charge for steering
- Needs proper quarantine for the faulty system part





Redundancy Configurations for Failover

- N-to-1 and N+1 are special cases of Active / Passive with multiple services
- Active / Active has no downtime, but leads to degraded system performance in failover case and might demand specialized data redundancy
- N-to-1 demands a fail-back step, which is not needed with N+1
- Hot standby: No ramp-up needed on failover, no service failure for the user
 - Natural property of Active / Active setups
 - Possible even with Active / Passive setting through continuous replication, stateless services or static data
- Warm standby / log shipping: Synchronize data block-wise on spare
- Failover is typically used as synonym for Active / Passive
- Orthogonal: Shared Nothing vs. Shared Disk data management

Failover - Dual Master Problem

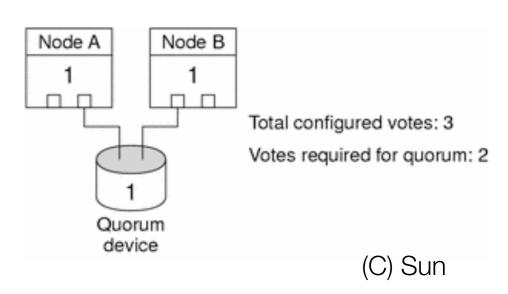
- Current active element might not relinquish control dual master problem
- Typical problem in high-availability clusters
 - Split brain Cluster interconnect is broken, several sub-cluster partitions start up
 - Establish resource fencing to let only one sub-group of the cluster work
 - Amnesia Cluster restart with outdated configuration information
- Quorum "The number (as a majority) of officers or members of a body that when duly assembled is legally competent to transact business" [Merriam-Webster]
 - ,Transact business' in the sense of ,provide service' only one side should operate
 - Quorum allows fencing the other sub-cluster without communication
 - Loss of quorum should lead to node suicide, if possible

Failover - Quorum Approaches

- Central arbitration Manual quorum, centralized server / admin sets master
- Simple majority More than the half of the nodes must form a group
- Weighted majority Votes for each node, group with higher vote count wins
 - Group decision is based on static data (nr. of votes, majority needed)
- Tie-breaker Lightweight resolving strategy before decision inside the sub-group
 - Example: Ping response from common upstream router
- · Whenever node connectivity changes, quorum decision should happen again
- Split brain has different faces
- Example in DRBD file system: Multiple replication masters by human error or temporary connectivity lost lead to difficult data merging demand

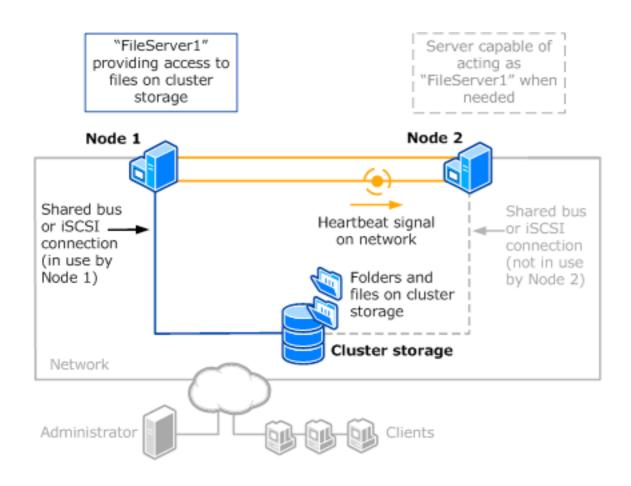
Failover - Weighted Majority with Quorum Device

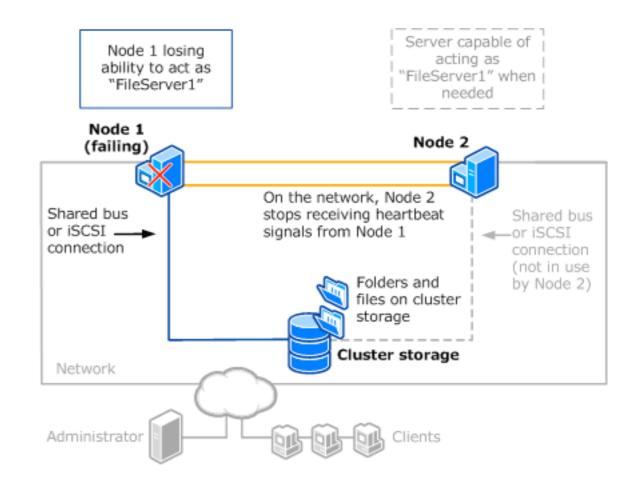
- With even node number, provide additional external vote through quorum device
 - Number of votes by the quorum devices should be less than node votes
 - Allows cluster to operate with failed quorum device
 - Connection scheme of the quorum device decides upon valid cases of partitioning
 - Quorum device is typically a shared disk
 - Only used when communication with other nodes fails
 - Implemented by SCSI RESERVE, Fibre Channel, or iSCSI



Example - Windows File Server

- Quorum case: Heartbeat line broken, Node 1 itself still alive
 - Demands utilization of cluster storage as quorum device



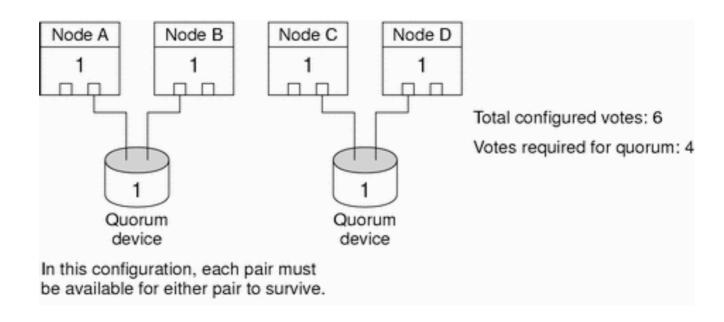


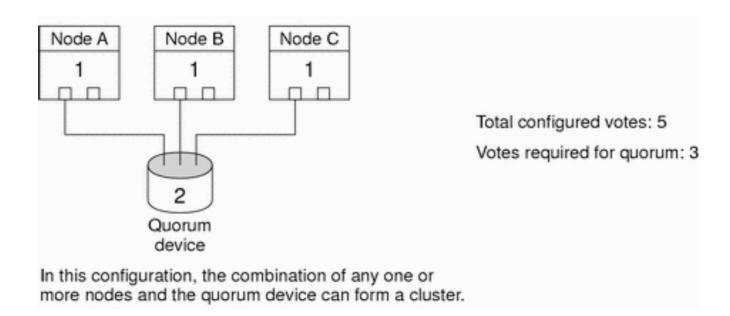
(C) Microsoft

SCSI Quorum Device

- Only one SCSI device can use the bus at a time arbitration process
 - LUN acts as priority, so host bust adapters typically have the highest one
- SCSI commands RESERVE and RELEASE allow to lock one SCSI device for exclusive usage by another device
 - Automated release on device / bus reset
 - Periodical renewing of reservation by driver, or persistent reservation feature
- Example MS Windows Cluster Server
 - Master node acts as defender, renews reservation every 3 seconds
 - One node communication loss, *challenger* nodes resets the bus, waits for 7 seconds, and tries to get the reservation again

Example - Quorum in Clusters





(C) Sun

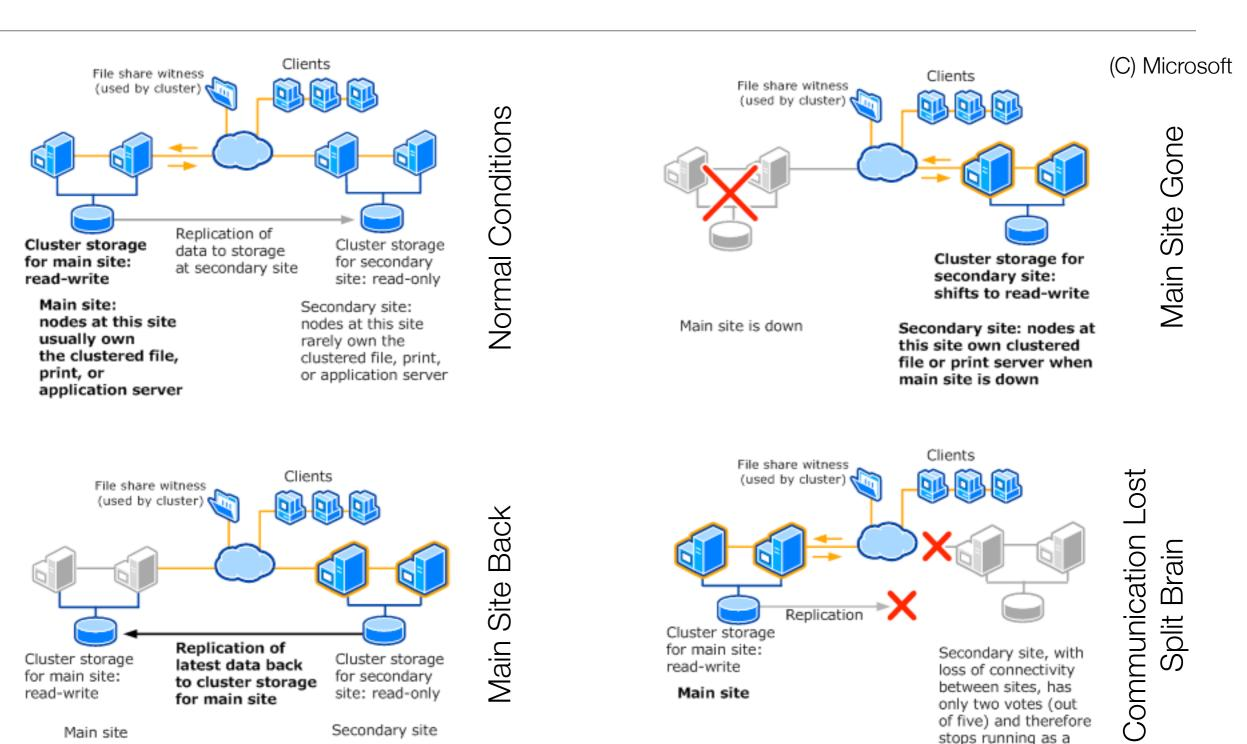
Example - Windows Server 2008 Failover Cluster

- Voting elements: Nodes, disk witness, file share witness (= tie-breaker)
- Quorum modes
 - Node majority, works with odd node number
 - Node and disk majority, for even node number with shared storage
 - Node and file share majority, for even node number in multi-site cluster
 - No majority: disk only, disk-based quorum as in Windows Server 2003
- File share / disk contains information about most recent cluster configuration (amnesia prevention)
- Disk mode: Hardware must offer persistent arbitration (e.g. SCSI reserve and release)
- File share mode: Active node keeps open file lock on the share (SMB feature)

Example - Windows Server 2008 Failover Cluster

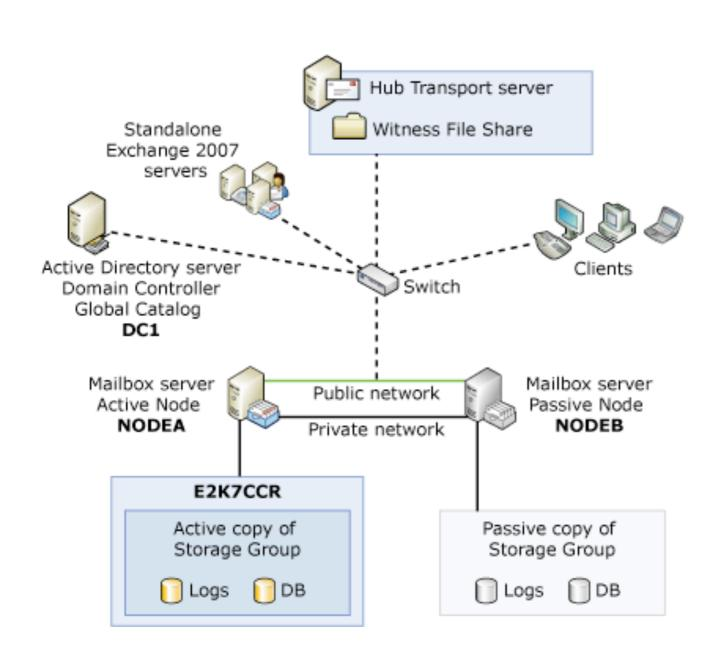
- Permanent point-to-point heartbeat surveillance on each node
- Process of achieving quorum
 - As the node comes up, determine if other cluster members can be contacted
 - Members compare their membership view on the cluster and agree on one (group communication)
 - Member collection determines if it has quorum
 - Without enough votes, it is waited for more members to appear
 - With quorum attended, resources and applications are brought into service

Example - Windows Multi-Site Clustered File Server



cluster

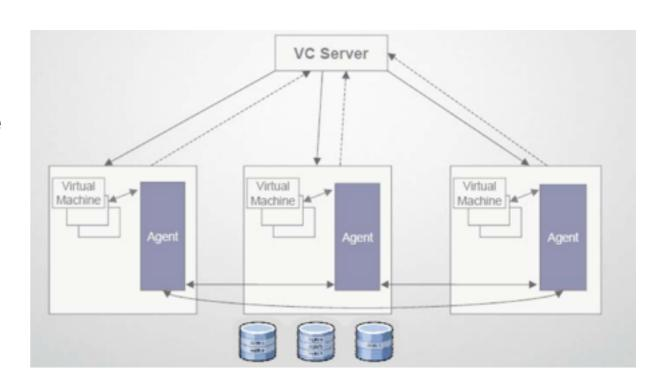
Example - Exchange 2007 Clustering



- Hub Transport Server allows messaging about the witness file share
- Witness share is checked ...
 - ... when a cluster node comes up and only one cluster node is available
 - ... when a previously reachable node is gone
 - ... when a node leaves the cluster (release lock)
 - ... periodically for validation purposes

Example - VMWare HA Split Brain Situation

- Even number of hosts run virtual machine images, stored on iSCSI / NFS
- Virtual machine image is protected by file lock with timeout
- Single host running a VM looses overall network connectivity
 - Other hosts restart the VM (due to lost external reachability)
 - Prevent the case that the VM on primary host will continue to run in this case
- Primary host gets connectivity back
 - Takes back the virtual machine image file since it has the according processes

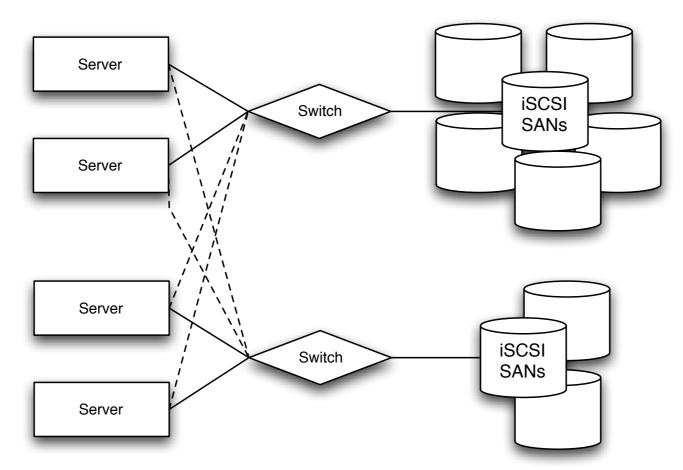


Error Recovery Patterns - Checkpoint

- Avoid loss of results during recovery by saving global state information
 - Focus on long duration data that is hard to achieve
 - Checkpoint data consistency and checkpointing interval are relevant
- The "snapshot" problem how to achieve global (distributed) consistency?
 - Global state == local states + messages
 - Snapshot algorithms: Determine past, consistent, global state
 - Chandy & Lamport (1985) landmark paper
 - Relies on flushing principle of FIFO communication channels
 - Control messages ,push out pending messages

Error Recovery Patterns - Remote Storage

- Storage location for checkpoints is relevant in failover / rollback case
 - Should not be the single point of failure
 - Pattern is good decision point for level of redundancy needed
- Real-world application: iSCSI Multi-Homing



Error Recovery Patterns - Individuals Decide Timing / Data Reset

Individuals Decide Timing

- Independent checkpoints: Opposite approach to global checkpoints
 - Each process takes a dynamic local snapshot when it needs to
 - Consistency establishment overhead at recovery time vs. global checkpoint overhead during operation

Data Reset

- Recover from an uncorrectable data error by taking / computing initial values and approximate value
- Relationship to return to reference point pattern data reset is often a correlated activity



Error Mitigation Patterns - Marked Data

- Data error detected, but no recovery option available, error mitigation is acceptable
- Data should be quarantined do not use it, do not derive actions from it
- Example: IEEE ,Not a Number (NaN)
 - Result of division by zero, square root of -1, ...
 - IEEE 754-1985: Standard representation for binary floating point numbers
 - Rules for computation when operand is NaN typically result is again NaN
 - Options: Assume default value, skip operation, mark result as erroneous

Error Mitigation Patterns - Overload Toolboxes

- Handle overload situation with too many requests for the system
- Each resource class needs dedicated overload treatment
 - Memory: Exhaustion hinders new request from entering the system
 - CPU: Overload slows overall processing down
 - Patterns: Fresh work before stale, share the load, shed load
 - Tangible resources: Processing demands exclusive system resources
 - Network ports, shared storage, devices, ...
 - Patterns: Queue for resources, equitable resource allocation
- Consider user demands
 - Patterns: Fresh work before stale, finish work in progress

Error Mitigation Patterns - Shed Load

- Throw away a minority of requests to serve the majority
 - As early as possible, to minimize resource consumption
 - Rejection method to be considered, e.g. do not send acknowledgements
- Example: ICMP
 - Type 3: Destination Unreachable not time-out on client host
 - Type 4: Source Quench typically only between routers, also used by mail servers
 - Type 11: Time Exceeded through congestion (or circular packets)
- Example: HTPP 5XX error codes
 - 503: Service Unavailable
- Specialized case: Shed work at periphery

Error Mitigation Patterns -Finish Work in Progress / Fresh Work Before Stale

Finish Work in Progress

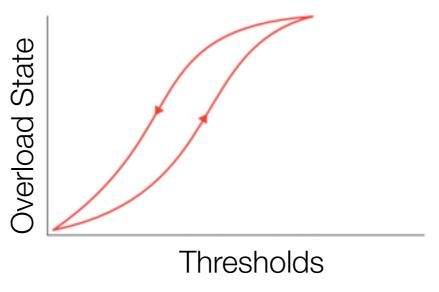
- What to process, what to reject?
 - Best case is labeling of requests: "new" vs. "continuation"
 - Distinuish ,continuation' processes on their resource usage
 - Try aggressively to get rid of resource hogs
- Can lead to oscillation when system is "starving" for new requests after cleanup
 - Solution: Let small portion of new requests through

Fresh Work Before Stale

- If requester gives up, his retry eats up even more resources
- Perform LIFO queue handling or non-queueing for premium requesters

Error Mitigation Patterns - Slow It Down

- Handle overload cases and avoid saturation by multi-step escalation
 - Restrict request processing with increasing severity per level
 - Goal: Slow things down until the system can catch up with the load
 - Feedback system, demands dedicated resources for the controller part
 - Add hysterisis effect to prevent oscillation for level changes
 - Different trigger values to enter / leave an escalation level



Error Mitigation Patterns - Deferrable Work / Equitable Resource Allocation

Deferrable Work

- High load: Shed incoming work vs. shed routine maintenance workload
- Make routine work (only relevant in error case) deferrable

Equitable Resource Allocation

- Scenario: Handling of many requests for a set of resources, some of them are rare
- Request-level handling would render some resources unnecessarily idle
- Solution: Pool similar requests, allocate resources to pools
- Additional bookkeeping needed for managing the requests and their related resource demands
- Might lead to priority-inversion scenario

Error Mitigation Patterns - Expansive / Protective Automatic Controls

Expansive Automatic Controls

- Design some system parts for only being used in case of overload
 - Example: No 100% CPU utilization in normal operation of HA clusters
 - Example: Dynamic Offloaded Work Cloud Computing
- Increases request processing overhead, so take only as temporary solution

Protective Automatic Controls

- Overload options: Shed internal work, shed incoming load, do nothing
- Put restrictions on how much work the system accepts while still functioning
- System throughput can drop due to contention, but should not drop to zero



Fault Treatment Patterns -Let Sleeping Dogs Lie / Reintegration

Let Sleeping Dogs Lie

- Treating faults by system change can introduce new faults
 - Known latent fault: Risk of reoccurrence, damage assessment possible
 - Potential new fault: Additional risk of miss-applied correction, no damage assessment possible for accidentally added faults

Reintegration

- Different steps needed to reintegrate repaired component
 - Take off riding over transient and isolation lists
 - Watch new component for a while: hardening / soaking / trailing
 - Follow deterministic procedure, use as standby if possible

Fault Treatment Patterns - Reproducible Error / Small Patches / Revise Procedure

Reproducible Error

- Apply stimuli again under quarantine in order to prove fix
 - Can be automated (regression test)
 - Compare system output with golden unit output

Small Patches

Design system update as small as possible

Revise Procedure

When predetermined procedures contributed to failure duration, fix them